Patient survey report 2016



Survey of adult inpatients 2016
The Hillingdon Hospitals NHS Foundation Trust



NHS patient survey programme Survey of adult inpatients 2016

The Care Quality Commission

The Care Quality Commission is the independent regulator of health care and adult social care services in England. Our purpose is to make sure health and social care services provide people with safe, effective, compassionate, high-quality care, and we encourage care services to improve. Our role is to register care providers, and to monitor, inspect and rate services. If a service needs to improve, we take action to make sure this happens. We speak with an independent voice, publishing regional and national views of the major quality issues in health and social care.

Survey of adult inpatients 2016

To improve the quality of services that the NHS delivers, it is important to understand what people think about their care and treatment. One way of doing this is by asking people who have recently used health services to tell us about their experiences.

The fourteenth survey of adult inpatients involved 149 acute and specialist NHS trusts. Responses were received from 77,850 people, a response rate of 44%. Patients were eligible for the survey if they were aged 16 years or older, had spent at least one night in hospital and were not admitted to maternity or psychiatric units. Trusts sampled patients discharged during July 2016¹. Trusts counted back from the last day of July 2016, including every consecutive discharge, until they had selected 1250 patients (or, for a small number of specialist trusts who could not reach the required sample size, until they had reached 1st January 2016). Fieldwork took place between September 2016 and January 2017.

Similar surveys of adult inpatients were also carried out in 2002 and annually from 2004 to 2015. They are part of a wider programme of NHS patient surveys, which cover a range of topics including A&E services, children's inpatient and day-case services, maternity services and community mental health services. To find out more about our programme and for the results from previous surveys, please see the links contained in the further information section.

The Care Quality Commission will use the results from this survey in our regulation, monitoring and inspection of NHS acute trusts in England. We will use data from the survey in our system of CQC Insight, which provides inspectors with an assessment of risk in areas of care within an NHS trust that need to be followed up. The survey data will also be included in the data packs that we produce for inspections. NHS England will use the results to check progress and improvement against the objectives set out in the NHS mandate, and the Department of Health will hold them to account for the outcomes they achieve. The NHS Trust Development Authority will use the results to inform quality and governance activities as part of their Oversight Model for NHS Trusts.

Interpreting the report

This report shows how a trust scored for each question in the survey, compared with the range of results from all other trusts that took part. It uses an analysis technique called the 'expected range' to determine if your trust is performing 'about the same', 'better' or 'worse' compared with other trusts. For more information, please see the 'methodology' section below. This approach is designed to help understand the performance of individual trusts, and to identify areas for improvement.

A 'section' score is also provided, labelled S1-S11 in the 'section scores'. The scores for each question are grouped according to the sections of the questionnaire, for example, 'the hospital and ward', 'doctors', 'nurses' and so forth.

This report shows the same data as published on the CQC website (http://www.cqc.org.uk/surveys/inpatient). The CQC website displays the data in a simplified way, identifying whether a trust performed 'better', 'worse' or 'about the same' as the majority of other trusts for each question and section.

¹43 trusts sampled additional months because of small patient throughputs or data quality issues.

Standardisation

Trusts have differing profiles of people who use their services. For example, one trust may have more male inpatients than another trust. This can potentially affect the results because people tend to answer questions in different ways, depending on certain characteristics. For example, older respondents tend to report more positive experiences than younger respondents, and women tend to report less positive experiences than men. This could potentially lead to a trust's results appearing better or worse than if they had a slightly different profile of people.

To account for this, we standardise the data. Results have been standardised by the age, sex and method of admission (emergency or elective) of respondents to ensure that no trust will appear better or worse than another because of its respondent profile. This helps to ensure that each trust's age-sex-admission type profile reflects the national age-sex-admission type distribution (based on all of the respondents to the survey). Standardisation therefore enables a more accurate comparison of results from trusts with different population profiles. In most cases this will not have a large impact on trust results; it does, however, make comparisons between trusts as fair as possible.

Scoring

For each question in the survey, the individual (standardised) responses are converted into scores on a scale from 0 to 10. A score of 10 represents the best possible response and a score of zero the worst. The higher the score for each question, the better the trust is performing.

It is not appropriate to score all questions in the questionnaire as not all of the questions assess the trusts. For example, they may be descriptive questions such as Q1 asking respondents if their inpatient stay was planned in advance or an emergency; or they may be 'routing questions' designed to filter out respondents to whom following questions do not apply. An example of a routing question would be Q45 "During your stay in hospital, did you have an operation or procedure?" For full details of the scoring please see the technical document (see further information section).

Graphs

The graphs in this report show how the score for the trust compares to the range of scores achieved by all trusts taking part in the survey. The black diamond shows the score for your trust. The graph is divided into three sections:

- If your trust's score lies in the orange section of the graph, its result is 'about the same' as most other trusts in the survey.
- If your trust's score lies in the red section of the graph, its result is 'worse' compared with most other trusts in the survey.
- If your trust's score lies in the green section of the graph, its result is 'better' compared with most other trusts in the survey.

The text to the right of the graph states whether the score for your trust is 'better' or 'worse' compared with most other trusts in the survey. If there is no text the score is 'about the same'. These groupings are based on a rigorous statistical analysis of the data, as described in the following 'methodology' section.

Methodology

The 'about the same,' 'better' and 'worse' categories are based on an analysis technique called the 'expected range' which determines the range within which the trust's score could fall without differing significantly from the average, taking into account the number of respondents for each trust and the scores for all other trusts. If the trust's performance is outside of this range, it means that it performs significantly above/below what would be expected. If it is within this range, we say that its performance is 'about the same'. This means that where a trust is performing 'better' or 'worse' than the majority of other trusts, it is very unlikely to have occurred by chance.

In some cases there will be no red and/or no green area in the graph. This happens when the expected range for your trust is so broad it encompasses either the highest possible score for all trusts (no green section) or the lowest possible for all trusts score (no red section). This could be because there were few respondents and / or a lot of variation in their answers.

Please note that if fewer than 30 respondents have answered a question, no score will be displayed for this question (or the corresponding section). This is because the uncertainty around the result is too great. A technical document providing more detail about the methodology and the scoring applied to each question is available on the CQC website (see further information section).

Tables

At the end of the report you will find tables containing the data used to create the graphs. These tables also show the response rate for your trust and background information about the people that responded.

Scores from last year's survey are also displayed. The column called 'change from 2015' uses arrows to indicate whether the score for this year shows a statistically significant increase (up arrow), a statistically significant decrease (down arrow) or has shown no statistically significant change (no arrow) compared with 2015. A statistically significant difference means that the change in the results is very unlikely to have occurred by chance. Significance is tested using a two-sample t-test.

Where a result for 2015 is not shown, this is because the question was either new this year, or the question wording and/or the response categories have been changed. It is therefore not possible to compare the results as we do not know if any change is caused by alterations in the survey instrument, or variation in a trust's performance. Comparisons are also not able to be shown if a trust has merged with other trusts since the 2015 survey, or if a trust committed a sampling error in 2015. Please note that comparative data are not shown for sections as the questions contained in each section can change year on year.

Notes on specific questions

Please note that a variety of acute trusts take part in this survey and not all questions are applicable to every trust. The section below details modifications to certain questions, in some cases this will apply to all trusts, in other cases only to some trusts.

All trusts

Q11 and Q13: The information collected by Q11 "When you were first admitted to a bed on a ward, did you share a sleeping area, for example a room or bay, with patients of the opposite sex?" and Q13 "After you moved to another ward (or wards), did you ever share a sleeping area, for example a room or bay, with patients of the opposite sex?" are presented together to show whether the patient has ever shared a sleeping area with patients of the opposite sex. The combined question is numbered in this report as Q11 and has been reworded as "Did you ever share a sleeping area with patients of the opposite sex?" Please note that the information based on Q11 cannot be compared to similar information collected from surveys prior to 2006. This is due to a change in the question's wording and because the results for 2006 onwards have excluded patients who have stayed in a critical care area, which almost always accommodates patients of both sexes.

Q20: This question (Q20 in 2015 inpatient questionnaire), "Were hand-wash gels available for patients and visitors to use?" was removed from the 2016 survey because it was found there was very little differentiation between trusts, as well as the fact that there had been little movement over time.

Q20, Q21 and Q32: "Did you get enough help from staff to wash or keep yourself clean?", "If you brought your own medication with you to hospital, were you able to take it when you needed to?" and "Did you know which nurse was in charge of looking after you? (this would have been a different person after each shift change)" are new questions in 2016 and it is therefore not possible to compare with 2015.

Q55 and **Q56**: The information collected by Q55 "On the day you left hospital, was your discharge delayed for any reason?" and Q56 "What was the main reason for the delay?" are presented together to show whether a patient's discharge was delayed by reasons attributable to the hospital. The combined question in this report is labelled as Q56 and is worded as: "Discharge delayed due to wait for medicines/to see doctor/for ambulance."

Q57: Information from Q55 and Q56 has been used to score Q57 "How long was the delay?" This assesses the length of a delay to discharge for reasons attributable to the hospital.

Q60: "When you left hospital, did you know what would happen next with your care?" was part of the 2015 survey and was redeveloped for 2016 (Q58 in the 2015 inpatient questionnaire).

Trusts with female patients only

Q11, **Q13** and **Q14**: If your trust offers services to women only, a trust score for Q11 "Did you ever share a sleeping area with patients of the opposite sex?", Q13 "After you moved to another ward (or wards), did you ever share a sleeping area, for example a room or bay, with patients of the opposite sex?" and Q14 "While staying in hospital, did you ever use the same bathroom or shower area as patients of the opposite sex?" is not shown.

Trusts with no A&E Department

Q3 and Q4: The results to these questions are not shown for trusts that do not have an A&E Department.

Further information

The full national results are on the CQC website, together with an A to Z list to view the results for each trust (alongside the technical document outlining the methodology and the scoring applied to each question):

http://www.cqc.org.uk/inpatientsurvey

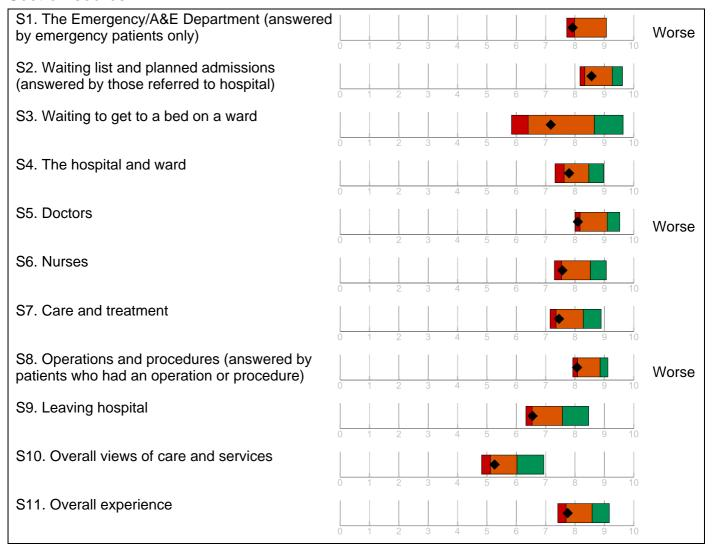
The results for the adult inpatient surveys from 2002 to 2015 can be found at: http://www.nhssurveys.org/surveys/425

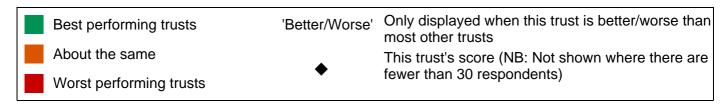
Full details of the methodology of the survey can be found at: http://www.nhssurveys.org/surveys/935

More information on the programme of NHS patient surveys is available at: http://www.cqc.org.uk/content/surveys

More information about how CQC monitors hospitals is available on the CQC website at: http://www.cqc.org.uk/content/monitoring-nhs-acute-hospitals

Section scores



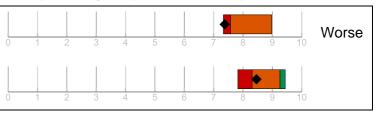


The Hillingdon Hospitals NHS Foundation Trust

The Emergency/A&E Department (answered by emergency patients only)

Q3. While you were in the A&E Department, how much information about your condition or treatment was given to you?

Q4. Were you given enough privacy when being examined or treated in the A&E Department?

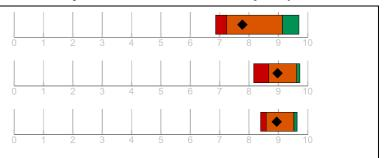


Waiting list and planned admissions (answered by those referred to hospital)

Q6. How do you feel about the length of time you were on the waiting list?

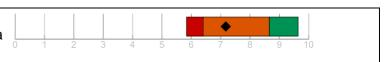
Q7. Was your admission date changed by the hospital?

Q8. Had the hospital specialist been given all necessary information about your condition/illness from the person who referred you?



Waiting to get to a bed on a ward

Q9. From the time you arrived at the hospital, did you feel that you had to wait a long time to get to a bed on a ward?



Best performing trusts

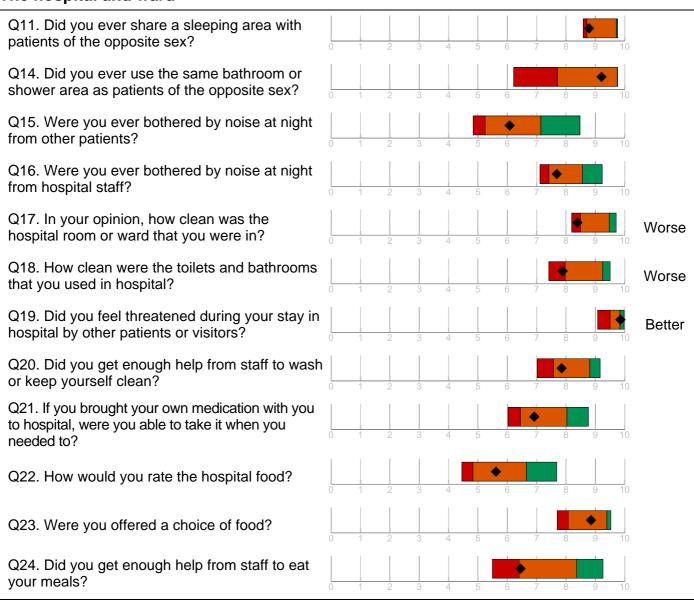
About the same

Worst performing trusts

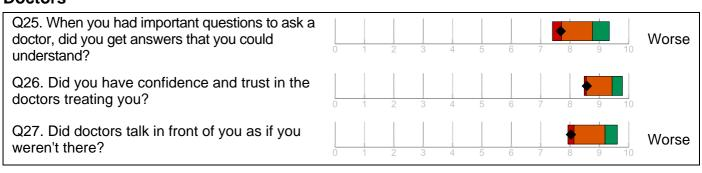
'Better/Worse' Only displayed when this trust is better/worse than most other trusts

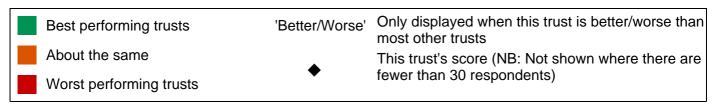
This trust's score (NB: Not shown where there are fewer than 30 respondents)

The hospital and ward




Doctors



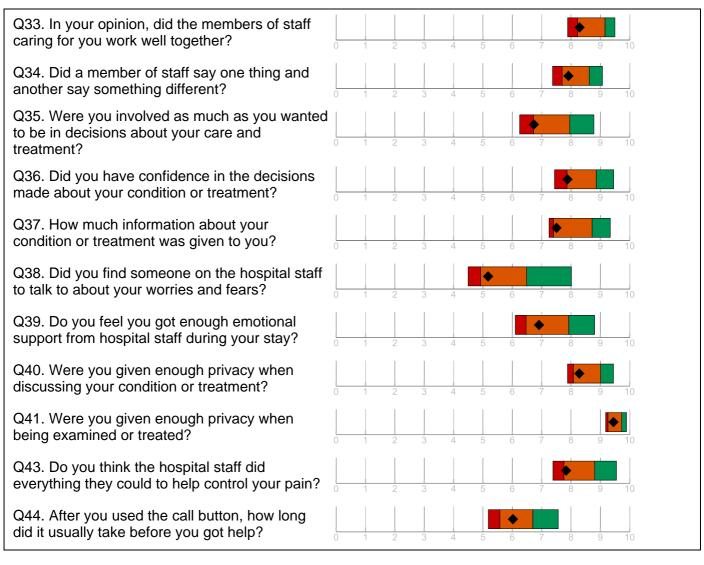


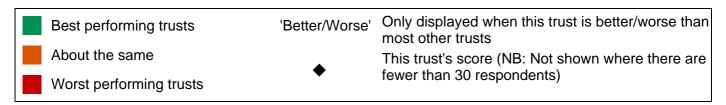
Nurses



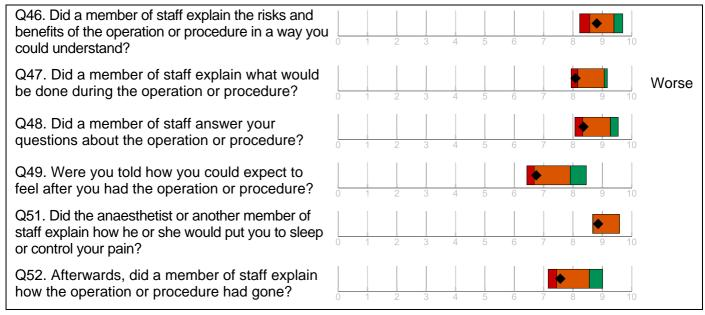


Care and treatment



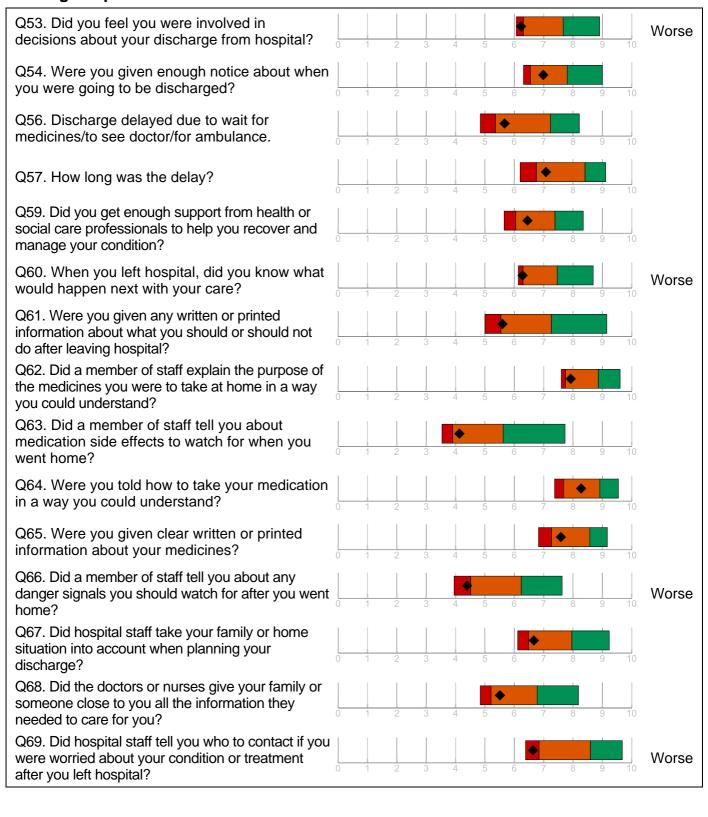


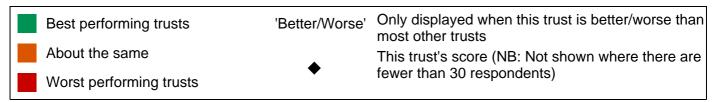
Operations and procedures (answered by patients who had an operation or procedure)





Leaving hospital

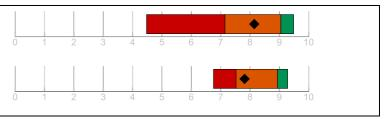




The Hillingdon Hospitals NHS Foundation Trust

Q70. Did hospital staff discuss with you whether additional equipment or adaptations were needed in your home?

Q71. Did hospital staff discuss with you whether you may need any further health or social care services after leaving hospital?



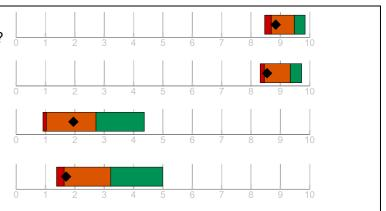
Overall views of care and services

Q72. Overall, did you feel you were treated with respect and dignity while you were in the hospital?

Q73. During your time in hospital did you feel well looked after by hospital staff?

Q75. During your hospital stay, were you ever asked to give your views on the quality of your care?

Q76. Did you see, or were you given, any information explaining how to complain to the hospital about the care you received?



Overall experience

Q74. Overall...



Best performing trusts

About the same

Worst performing trusts

'Better/Worse' Or

Only displayed when this trust is better/worse than most other trusts

This trust's score (NB: Not shown where there are fewer than 30 respondents)

The	e Hillingdon Hospitals NHS Foundation Trust	Scores for this NHS trust	Lowest trust score achieved	Highest trust score achieved	Number of respondents (this trust)	2015 scores for this NHS trust	Change from 2015
The	Emergency/A&E Department (answered by emergency	patie	ents	only)			
S1	Section score	7.9	7.7	9.0			
Q3	While you were in the A&E Department, how much information about your condition or treatment was given to you?	7.4	7.3	8.9	247	8.0	↓
Q4	Were you given enough privacy when being examined or treated in the A&E Department?	8.5	7.8	9.4	263	8.6	
Wa	iting list and planned admissions (answered by those re	ferre	d to	hosp	ital)		
S2	Section score	8.6	8.2	9.6			
Q6	How do you feel about the length of time you were on the waiting list?	7.8	6.9	9.7	130	7.6	
Q7	Was your admission date changed by the hospital?	9.0	8.2	9.7	132	8.9	
Q8	Had the hospital specialist been given all necessary information about your condition/illness from the person who referred you?	8.9	8.4	9.6	133	8.6	
Wa	iting to get to a bed on a ward						
S3	Section score	7.2	5.8	9.6			
Q9	From the time you arrived at the hospital, did you feel that you had to wait a long time to get to a bed on a ward?	7.2	5.8	9.6	406	7.6	

The Hillingdon Hospitals NHS Foundation Trust	Scores for this NHS trust	Lowest trust score achieved	Highest trust score achieved	Number of respondents (this trust)	2015 scores for this NHS trust	Change from 2015
The hospital and ward						
S4 Section score	7.8	7.3	9.0			
Q11 Did you ever share a sleeping area with patients of the opposite sex?	8.8	8.6	9.8	328	9.2	
Q14 Did you ever use the same bathroom or shower area as patients of the opposite sex?	9.2	6.2	9.8	363	9.3	
Q15 Were you ever bothered by noise at night from other patients?	6.1	4.8	8.5	414	5.6	
Q16 Were you ever bothered by noise at night from hospital staff?	7.7	7.1	9.2	408	7.9	
Q17 In your opinion, how clean was the hospital room or ward that you were in?	8.4	8.2	9.7	414	8.5	
Q18 How clean were the toilets and bathrooms that you used in hospital?	7.9	7.4	9.5	391	8.1	
Q19 Did you feel threatened during your stay in hospital by other patients or visitors?	9.9	9.1	10.0	407	9.8	
Q20 Did you get enough help from staff to wash or keep yourself clean?	7.9	7.0	9.2	274		
Q21 If you brought your own medication with you to hospital, were you able to take it when you needed to?	6.9	6.0	8.8	204		
Q22 How would you rate the hospital food?	5.6	4.5	7.7	398	5.1	↑
Q23 Were you offered a choice of food?	8.9	7.7	9.5	408	8.6	
Q24 Did you get enough help from staff to eat your meals?	6.5	5.5	9.3	113	5.9	
Doctors						
S5 Section score	8.1	8.0	9.5			
Q25 When you had important questions to ask a doctor, did you get answers that you could understand?	7.7	7.4	9.3	355	7.9	
Q26 Did you have confidence and trust in the doctors treating you?	8.6	8.5	9.8	410	8.4	
Q27 Did doctors talk in front of you as if you weren't there?	8.0	7.9	9.6	408	8.4	

The Hillingdon Hospitals NHS Foundation Trust	Scores for this NHS trust	Lowest trust score achieved	Highest trust score achieved	Number of respondents (this trust)	2015 scores for this NHS trust	Change from 2015
Nurses						
S6 Section score	7.6	7.3	9.1			
Q28 When you had important questions to ask a nurse, did you get answers that you could understand?	7.8	7.4	9.3	357	7.8	
Q29 Did you have confidence and trust in the nurses treating you?	8.6	8.2	9.5	409	8.4	
Q30 Did nurses talk in front of you as if you weren't there?	8.3	8.1	9.7	408	8.6	
Q31 In your opinion, were there enough nurses on duty to care for you in hospital?	7.2	6.4	9.0	410	7.3	
Q32 Did you know which nurse was in charge of looking after you? (this would have been a different person after each shift change)	5.9	5.3	8.5	410		
Care and treatment						
S7 Section score	7.5	7.1	8.9			
Q33 In your opinion, did the members of staff caring for you work well together?	8.3	7.9	9.5	389	8.1	
Q34 Did a member of staff say one thing and another say something different?	7.9	7.4	9.1	406	7.6	
Q35 Were you involved as much as you wanted to be in decisions about your care and treatment?	6.7	6.3	8.8	408	6.9	
Q36 Did you have confidence in the decisions made about your condition or treatment?	7.9	7.4	9.5	412	7.9	
Q37 How much information about your condition or treatment was given to you?	7.5	7.3	9.3	409	7.5	
Q38 Did you find someone on the hospital staff to talk to about your worries and fears?	5.2	4.5	8.0	280	4.7	
Q39 Do you feel you got enough emotional support from hospital staff during your stay?	6.9	6.1	8.8	273	6.6	
Q40 Were you given enough privacy when discussing your condition or treatment?	8.3	7.9	9.4	408	8.3	
Q41 Were you given enough privacy when being examined or treated?	9.4	9.2	9.9	411	9.3	
Q43 Do you think the hospital staff did everything they could to help control your pain?	7.8	7.4	9.5	282	7.7	
Q44 After you used the call button, how long did it usually take before you got help?	6.0	5.2	7.6	260	5.9	

procedure had gone?

The Hillingdon Hospitals NHS Foundation Trust	Scores for this NHS trust	Lowest trust score achieved	Highest trust score achieved	Number of respondents (this trust)	2015 scores for this NHS trust	Change from 2015
Operations and procedures (answered by patients who had	an d	opera	tion	or pr	oced	ure)
S8 Section score	8.1	7.9	9.1			
Q46 Did a member of staff explain the risks and benefits of the operation or procedure in a way you could understand?	8.8	8.2	9.7	201	8.6	
Q47 Did a member of staff explain what would be done during the operation or procedure?	8.1	7.9	9.2	201	8.3	
Q48 Did a member of staff answer your questions about the operation or procedure?	8.4	8.1	9.5	167	8.7	
Q49 Were you told how you could expect to feel after you had the operation or procedure?	6.7	6.4	8.5	208	6.8	
Q51 Did the anaesthetist or another member of staff explain how he or she would put you to sleep or control your pain?	8.9	8.7	9.5	169	9.1	

Q52 Afterwards, did a member of staff explain how the operation or 7.6 7.2 9.0 207 7.4

Section score 6.6 6.3 8.5 Section score 6.5 6.4 8.9 389 6.4 Section score 6.6 6.3 8.5 Section score 6.7 6.1 8.9 389 6.4 Section score 6.8 6.2 6.1 8.9 389 6.4 Section score 6.9 6.1 8.9 389 6.4 Section score 6.0 6.1 8.9 389 6.4 Section score 6.1 8.9 389 6.4 Section score 6.2 6.1 8.9 389 6.4 Section score 6.3 6.2 6.1 8.9 389 6.4 Section score 6.4 6.7 8.3 9.0 407 6.8 Section score 6.5 8.2 385 5.9 Section score 6.6 6.3 8.7 4.8 8.2 385 5.9 Section score 6.7 6.1 6.2 9.1 378 7.3 Section score 6.8 5.7 8.3 243 6.4 Section score 6.9 Did you get enough support from health or social care professionals to help you recover and manage your condition? 6.0 When you left hospital, did you know what would happen next with your care? 6.1 8.7 355 Section score 6.2 6.1 8.9 378 7.3 Section score 6.3 6.1 8.7 378 Section score 6.4 5.7 8.3 243 6.4 Section score 6.5 6.0 8.2 243 6.4 Section score 6.6 5.0 9.2 400 6.1 Section score 6.7 6.1 9.6 317 8.3 Section score 6.8 8.2 283 8.7 Section score 6.9 Section score 6.0 Section score 6.0 Section score 6.1 Section score 6.2 Section score 6.2 Section score 6.3 Section score 6.4 Section score 6.5 Section score 6.6 Section score 6.7 Section score 6.8 Section score 6.8 Section score 6.9 Section score 6.0 Section score 6.1 Section score 6.1 Section score 6.2 Section score 6.3 Section score 6.4 Section	The Hillingdon Hospitals NHS Foundation Trust	Scores for this NHS trust	Lowest trust score achieved	Highest trust score achieved	Number of respondents (this trust)	2015 scores for this NHS trust	Change from 2015
Q53 Did you feel you were involved in decisions about your discharge from hospital? 6.2 6.1 8.9 389 6.4 Q54 Were you given enough notice about when you were going to be discharged? 7.0 6.3 9.0 407 6.8 Q56 Discharge delayed due to wait for medicines/to see doctor/for ambulance. 5.7 4.8 8.2 385 5.9 Q57 How long was the delay? 7.1 6.2 9.1 378 7.3 Q59 Did you get enough support from health or social care professionals to help you recover and manage your condition? 6.4 5.7 8.3 243 6.4 Q60 When you left hospital, did you know what would happen next with your care? 6.3 6.1 8.7 355 Q61 Were you given any written or printed information about what you should or should not do after leaving hospital? 5.6 5.0 9.2 400 6.1 Q62 Did a member of staff tell you about medication side effects to watch for when you went home? 7.9 7.6 9.6 317 8.3 Q63 Did a member of staff tell you about any danger signals you should dunderstand? 7.6 6.8 9.2 281 7.9 Q65 Were you given clear written or printed information about your medicines? 7.6 <	Leaving hospital						
from hospital? Q54 Were you given enough notice about when you were going to be discharged? Q56 Discharge delayed due to wait for medicines/to see doctor/for ambulance. Q57 How long was the delay? Q59 Did you get enough support from health or social care professionals to help you recover and manage your condition? Q60 When you left hospital, did you know what would happen next with your care? Q61 Were you given any written or printed information about what you should or should not do after leaving hospital? Q62 Did a member of staff explain the purpose of the medicines you were to take at home in a way you could understand? Q63 Did a member of staff tell you about medication side effects to watch for when you went home? Q64 Were you given clear written or printed information about your medicines? Q65 Were you given any written or printed information about your were to take at home in a way you could understand? Q67 Did a member of staff tell you about medication in a way you could understand? Q68 Were you told how to take your medication in a way you could understand? Q69 Did a member of staff take your family or home situation into account when planning your discharge? Q68 Did the doctors or nurses give your family or someone close to you all the information they needed to care for you? Q69 Did hospital staff tell you who to contact if you were worried about your home? Q70 Did hospital staff discuss with you whether additional equipment or adaptations were needed in your home? Q71 Did hospital staff discuss with you whether you may need any Q75 Did hospital staff discuss with you whether you may need any Q76 Did hospital staff discuss with you whether additional equipment or your safe your part of the professional part of							
discharged? Q56 Discharge delayed due to wait for medicines/to see doctor/for ambulance. Q57 How long was the delay? Q59 Did you get enough support from health or social care professionals to help you recover and manage your condition? Q60 When you left hospital, did you know what would happen next with your care? Q61 Were you given any written or printed information about what you should not do after leaving hospital? Q62 Did a member of staff explain the purpose of the medicines you were to take at home in a way you could understand? Q63 Did a member of staff tell you about medication side effects to watch for when you went home? Q64 Were you given clear written or printed information about your medicines? Q65 Were you given any written or printed information about what you should not do after leaving hospital? Q68 Did a member of staff tell you about medication side effects to watch for when you went home? Q64 Were you given clear written or printed information about your medicines? Q65 Were you given clear written or printed information about your medicines? Q66 Did a member of staff tell you about any danger signals you should 4.4 4.0 7.6 302 4.2 watch for after you went home? Q67 Did hospital staff take your family or home situation into account when planning your discharge? Q68 Did the doctors or nurses give your family or someone close to you all the information they needed to care for you? Q69 Did hospital staff tell you who to contact if you were worried about your condition or treatment after you left hospital? Q70 Did hospital staff discuss with you whether additional equipment or an expression and the properties of the propertie		6.2	6.1	8.9	389	6.4	
ambulance. Q57 How long was the delay? 7.1 6.2 9.1 378 7.3 Q59 Did you get enough support from health or social care professionals to help you recover and manage your condition? Q60 When you left hospital, did you know what would happen next with your care? Q61 Where you given any written or printed information about what you should or should not do after leaving hospital? Q62 Did a member of staff explain the purpose of the medicines you were to take at home in a way you could understand? Q63 Did a member of staff tell you about medication side effects to watch for when you went home? Q64 Were you given clear written or printed information about your medicines? Q65 Were you given clear written or printed information about your medicines? Q66 Did a member of staff tell you about medication in a way you could understand? Q67 Did hospital staff take your family or home situation into account when you went home? Q68 Did the doctors or nurses give your family or someone close to you all the information they needed to care for you? Q69 Did hospital staff tell you who to contact if you were worried about your medicinor or treatment after you left hospital? Q70 Did hospital staff discuss with you whether additional equipment or adaptations were needed in your home? Q71 Did hospital staff discuss with you whether you may need any Q72 Did hospital staff discuss with you whether you may need any Q73 Did hospital staff discuss with you whether you may need any Q74 Did hospital staff discuss with you whether you may need any Q75 Did hospital staff discuss with you whether you may need any Q76 Did hospital staff discuss with you whether you may need any Q77 Did hospital staff discuss with you whether you may need any Q77 Did hospital staff discuss with you whether you may need any Q78 Did hospital staff discuss with you whether you may need any Q79 Did hospital staff discuss with you whether you may need any Q79 Did hospital staff discuss with you whether you may need any Q79 Did hospital staff dis		7.0	6.3	9.0	407	6.8	
Q69 Did you get enough support from health or social care professionals to help you recover and manage your condition? Q60 When you left hospital, did you know what would happen next with your care? Q61 Were you given any written or printed information about what you should or should not do after leaving hospital? Q62 Did a member of staff explain the purpose of the medicines you were to take at home in a way you could understand? Q63 Did a member of staff tell you about medication side effects to watch for when you went home? Q64 Were you told how to take your medication in a way you could understand? Q65 Were you given clear written or printed information about your medicines? Q66 Did a member of staff tell you about any danger signals you should your medicines? Q66 Did a member of staff tell you about any danger signals you should 4.4 4.0 7.6 302 4.2 watch for after you went home? Q67 Did hospital staff take your family or home situation into account when planning your discharge? Q68 Did the doctors or nurses give your family or someone close to you all the information they needed to care for you? Q69 Did hospital staff tell you who to contact if you were worried about your condition or treatment after you left hospital? Q70 Did hospital staff discuss with you whether additional equipment or adaptations were needed in your home? Q71 Did hospital staff discuss with you whether you may need any 7.8 6.8 9.3 256 8.7 ↓		5.7	4.8	8.2	385	5.9	
professionals to help you recover and manage your condition? Q60 When you left hospital, did you know what would happen next with your care? Q61 Were you given any written or printed information about what you should or should not do after leaving hospital? Q62 Did a member of staff explain the purpose of the medicines you were to take at home in a way you could understand? Q63 Did a member of staff tell you about medication side effects to watch for when you went home? Q64 Were you told how to take your medication in a way you could understand? Q65 Were you given clear written or printed information about your medicines? Q66 Did a member of staff tell you about any danger signals you should 4.4 4.0 7.6 302 4.2 watch for after you went home? Q67 Did hospital staff take your family or home situation into account when planning your discharge? Q68 Did the doctors or nurses give your family or someone close to you all the information they needed to care for you? Q69 Did hospital staff tell you who to contact if you were worried about your condition or treatment after you left hospital? Q70 Did hospital staff discuss with you whether additional equipment or adaptations were needed in your home? Q71 Did hospital staff discuss with you whether you may need any 7.8 6.8 9.3 256 8.7 ↓	Q57 How long was the delay?	7.1	6.2	9.1	378	7.3	
your care? Q61 Were you given any written or printed information about what you should or should not do after leaving hospital? Q62 Did a member of staff explain the purpose of the medicines you were to take at home in a way you could understand? Q63 Did a member of staff tell you about medication side effects to watch for when you went home? Q64 Were you told how to take your medication in a way you could understand? Q65 Were you given clear written or printed information about your medicines? Q66 Did a member of staff tell you about any danger signals you should watch for after you went home? Q67 Did hospital staff take your family or home situation into account when planning your discharge? Q68 Did the doctors or nurses give your family or someone close to you all the information they needed to care for you? Q69 Did hospital staff tell you who to contact if you were worried about your condition or treatment after you left hospital? Q70 Did hospital staff discuss with you whether additional equipment or adaptations were needed in your home? Q71 Did hospital staff discuss with you whether you may need any Z86 S S S S S S S S S S S S S S S S S S S	, , , , , , , , , , , , , , , , , , , ,	6.4	5.7	8.3	243	6.4	
should or should not do after leaving hospital? Q62 Did a member of staff explain the purpose of the medicines you were to take at home in a way you could understand? Q63 Did a member of staff tell you about medication side effects to watch for when you went home? Q64 Were you told how to take your medication in a way you could understand? Q65 Were you given clear written or printed information about your medicines? Q66 Did a member of staff tell you about any danger signals you should watch for after you went home? Q67 Did hospital staff take your family or home situation into account when planning your discharge? Q68 Did the doctors or nurses give your family or someone close to you when planning your discharge? Q69 Did hospital staff tell you who to contact if you were worried about your condition or treatment after you left hospital? Q70 Did hospital staff discuss with you whether additional equipment or adaptations were needed in your whether you may need any A68 Did hospital staff discuss with you whether you may need any Q71 Did hospital staff discuss with you whether you may need any A68 Did hospital staff discuss with you whether you may need any A69 Did hospital staff discuss with you whether additional equipment or adaptations were needed in your home?		6.3	6.1	8.7	355		
were to take at home in a way you could understand? Q63 Did a member of staff tell you about medication side effects to watch for when you went home? Q64 Were you told how to take your medication in a way you could understand? Q65 Were you given clear written or printed information about your medicines? Q66 Did a member of staff tell you about any danger signals you should watch for after you went home? Q67 Did hospital staff take your family or home situation into account when planning your discharge? Q68 Did the doctors or nurses give your family or someone close to you all the information they needed to care for you? Q69 Did hospital staff tell you who to contact if you were worried about your condition or treatment after you left hospital? Q70 Did hospital staff discuss with you whether additional equipment or adaptations were needed in your home? Q71 Did hospital staff discuss with you whether you may need any Z78 6.8 7.7 265 3.8 Z77 265 3.8 Z85 8.1 Z85 8.1 Z86 8.2 283 5.7 Z87 368 7.5 4.8 Z87 368 7.5 4.8 Z88 7.5 4.8 Z88 7.5 4.8 Z88 7.5 4.8 Z88 7.5 4.8 Z89 7.5 4.8 Z80		5.6	5.0	9.2	400	6.1	
watch for when you went home? Q64 Were you told how to take your medication in a way you could understand? Q65 Were you given clear written or printed information about your medicines? Q66 Did a member of staff tell you about any danger signals you should watch for after you went home? Q67 Did hospital staff take your family or home situation into account when planning your discharge? Q68 Did the doctors or nurses give your family or someone close to you all the information they needed to care for you? Q69 Did hospital staff tell you who to contact if you were worried about your condition or treatment after you left hospital? Q70 Did hospital staff discuss with you whether additional equipment or adaptations were needed in your home? Q71 Did hospital staff discuss with you whether you may need any R78 6.8 9.3 256 8.7 ↓		7.9	7.6	9.6	317	8.3	
understand? Q65 Were you given clear written or printed information about your medicines? Q66 Did a member of staff tell you about any danger signals you should 4.4 4.0 7.6 302 4.2 watch for after you went home? Q67 Did hospital staff take your family or home situation into account when planning your discharge? Q68 Did the doctors or nurses give your family or someone close to you all the information they needed to care for you? Q69 Did hospital staff tell you who to contact if you were worried about your condition or treatment after you left hospital? Q70 Did hospital staff discuss with you whether additional equipment or adaptations were needed in your home? Q71 Did hospital staff discuss with you whether you may need any 7.8 6.8 9.3 256 8.7 ↓		4.1	3.5	7.7	265	3.8	
medicines? Q66 Did a member of staff tell you about any danger signals you should 4.4 4.0 7.6 302 4.2 watch for after you went home? Q67 Did hospital staff take your family or home situation into account when planning your discharge? Q68 Did the doctors or nurses give your family or someone close to you all the information they needed to care for you? Q69 Did hospital staff tell you who to contact if you were worried about your condition or treatment after you left hospital? Q70 Did hospital staff discuss with you whether additional equipment or adaptations were needed in your home? Q71 Did hospital staff discuss with you whether you may need any 7.8 6.8 9.3 256 8.7 ↓		8.3	7.4	9.5	265	8.1	
watch for after you went home? Q67 Did hospital staff take your family or home situation into account when planning your discharge? Q68 Did the doctors or nurses give your family or someone close to you 5.5 4.8 8.2 283 5.7 all the information they needed to care for you? Q69 Did hospital staff tell you who to contact if you were worried about your condition or treatment after you left hospital? Q70 Did hospital staff discuss with you whether additional equipment or adaptations were needed in your home? Q71 Did hospital staff discuss with you whether you may need any 7.8 6.8 9.3 256 8.7 ↓		7.6	6.8	9.2	281	7.9	
when planning your discharge? Q68 Did the doctors or nurses give your family or someone close to you 5.5 4.8 8.2 283 5.7 all the information they needed to care for you? Q69 Did hospital staff tell you who to contact if you were worried about your condition or treatment after you left hospital? Q70 Did hospital staff discuss with you whether additional equipment or 8.1 4.5 9.5 155 8.5 adaptations were needed in your home? Q71 Did hospital staff discuss with you whether you may need any 7.8 6.8 9.3 256 8.7 ↓		4.4	4.0	7.6	302	4.2	
all the information they needed to care for you? Q69 Did hospital staff tell you who to contact if you were worried about your condition or treatment after you left hospital? Q70 Did hospital staff discuss with you whether additional equipment or adaptations were needed in your home? Q71 Did hospital staff discuss with you whether you may need any 7.8 6.8 9.3 256 8.7 ↓		6.7	6.1	9.2	275	6.6	
your condition or treatment after you left hospital? Q70 Did hospital staff discuss with you whether additional equipment or 8.1 4.5 9.5 155 8.5 adaptations were needed in your home? Q71 Did hospital staff discuss with you whether you may need any 7.8 6.8 9.3 256 8.7 ↓		5.5	4.8	8.2	283	5.7	
adaptations were needed in your home? Q71 Did hospital staff discuss with you whether you may need any 7.8 6.8 9.3 256 8.7 ↓		6.6	6.4	9.7	368	7.5	\downarrow
		8.1	4.5	9.5	155	8.5	
		7.8	6.8	9.3	256	8.7	↓

The Hillingdon Hospitals NHS Foundation Trust	Scores for this NHS trust	Lowest trust score achieved	Highest trust score achieved	Number of respondents (this trust)	2015 scores for this NHS trust	Change from 2015
Overall views of care and services						
S10 Section score	5.3	4.8	6.9			
Q72 Overall, did you feel you were treated with respect and dignity while you were in the hospital?	8.8	8.5	9.8	412	8.7	
Q73 During your time in hospital did you feel well looked after by hospital staff?	8.5	8.3	9.7	411	8.6	
Q75 During your hospital stay, were you ever asked to give your views on the quality of your care?	2.0	0.9	4.4	355	2.4	
Q76 Did you see, or were you given, any information explaining how to complain to the hospital about the care you received?	1.7	1.4	5.0	338	2.1	
Overall experience						
S11 Section score	7.7	7.4	9.2			
Q74 Overall	7.7	7.4	9.2	387	7.8	

Background information

The sample	This trust	All trusts
Number of respondents	420	77850
Response Rate (percentage)	34	44
Demographic characteristics	This trust	All trusts
Gender (percentage)	(%)	(%)
Male	43	47
Female	57	53
Age group (percentage)	(%)	(%)
Aged 16-35	6	5
Aged 36-50	12	9
Aged 51-65	22	23
Aged 66 and older	60	63
Ethnic group (percentage)	(%)	(%)
White	75	90
Multiple ethnic group	1	1
Asian or Asian British	12	3
Black or Black British	3	1
Arab or other ethnic group	0	0
Not known	9	5
Religion (percentage)	(%)	(%)
No religion	10	16
Buddhist	0	0
Christian	70	77
Hindu	5	1
Jewish	0	0
Muslim	5	2
Sikh	4	0
Other religion	1	1
Prefer not to say	4	2
Sexual orientation (percentage)	(%)	(%)
Heterosexual/straight	90	94
Gay/lesbian	0	1
Bisexual	0	0
Other	1	1
Prefer not to say	9	4